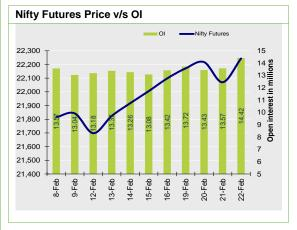


Nifty Snapshot							
	Close	Prv Cl.	Ab chg	% chg			
Spot	22,217.45	22,055.05	162.40	0.74			
Futures	22,243.25	22,070.15	173.10	0.78			
Ol(ml shr)	14.42	13.57	0.84	6.22			
Vol (lots)	258627	164630	93997	57.10			
COC	25.80	14.60	11.20	76.7			
PCR-OI	1.01	0.84	0.17	20.6			



Index Fu	itures 72		7286.82 5		5924.50		1362.32	
Index Op	ndex Options 36		50159	3652573.02		-	2414.21	
Stock Fu	tures	24972.82		26341.05		-	1368.23	
Stock Options		50166.25		49226.60			939.65	
FII Ca	sh	sh 14,		6.57 15,786.62		-1,410.05		
DII Ca	ash 10.		473.09	8,649.41		1,823.68		
Net FII Activity (in Rs cr.)								
Date	ldx F	ldx Fut		ıt	ldx Opt		Cash	
22-Feb	1362	2.3	-1368.2		-2414.2		-1410	
21-Feb	627.4		-280.4	4	-14792.3		285	
20-Feb	617	.6	-1704.	2	-17767.4	1	-1336	

Institutional Activity in previous trading session

Buy

(in Rs cr.)

19-Feb

16-Feb

15-Feb

720.0

640.0

492.2

Technical Pivot (Intraday):								
	S2	S1	PIVOT	R1	R2			
NIFTY	21825	22035	22150	22360	22480			
BANKNIFTY	46275	46630	46860	47210	47440			

-2107.1

1259.7

-1779.9

-25424.3

-5497.4

-77452.8

-755

253

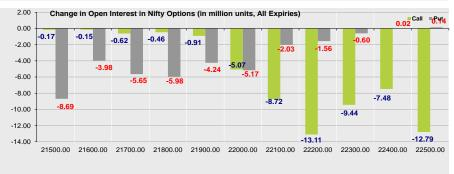
-3064

Summary

- Indian markets closed on a positive note where buying was mainly seen in IT, Automobiles, Metals Sectors. Nifty Feb Futures closed at 22243.25 (up 173.10 points) at a premium of 25.80 pts to spot.
- FIIs were net sellers in Cash to the tune of 1410.05 Cr and were net buyers in index futures to the tune of 1362.32 Cr.
- India VIX decreased by 4.58% to close at 15.20 touching an intraday high of 16.15.

Open Interest in Nifty Options:






- The above second chart shows previous trading day's change in Nifty options where Liquidation in OI were seen in 21800, 21900, 22000 strike Puts and at 22200, 22100, 22000, strike Calls indicating market is likely to remain range bound in the near term.
- Highest OI build-up is seen at 22000 strike Calls and 22000 strike Puts, to the tune of 6.08mn and 10.06mn respectively.

Outlook on Nifty:

Index is likely to open on a positive note today and is likely to remain range bound during the day.

2/ 1 462/5 4	40000	4/210 4/	440						
(Price is in Rs; OI is in mill	lion units; Price c	hg and OI chg	are in perc	entage) NB	RESEARCH				
Fresh Longs seen in:			Fresh Shorts seen in:						
Scrip	Price	Price chg	OI	OI Chg	Scrip	Price	Price chg	OI	OI Chg
ABB	5428.1	8.6	2.0	13.2	SAIL	129.6	-0.8	161.1	22.0
EICHERMOT	3946.4	3.1	4.0	10.2	BATAINDIA	1413.5	-0.8	3.6	10.0
SIEMENS	4564.0	2.6	1.3	9.1	JUBLFOOD	492.4	-0.6	20.7	9.5
Short Covering seen in:					Long Unwinding seen in:				
Scrip	Price	Price chg	OI	Ol Chg	Scrip	Price	Price chg	OI	OI Chg
RBLBANK	266.6	3.2	71.4	-6.7	BANKNIFTY	46980.3	-0.1	3.0	-7.3
ASHOKLEY	171.9	0.4	119.7	-5.9	BIOCON	271.2	-1.0	41.4	-2.3
PEL	936.1	1.5	12.8	-4.8	TITAN	3652.3	-0.1	5.0	-1.3







NIFTY50 Options OI (CE OI = Resistance) (PE OI = Support)						
Symbol	Highest CE OI	Highest PE OI	СМР			
ADANIPORTS	1300	1300	1312			
ADANIENT	3300	3200	3269			
ASIANPAINT	3000	2900	3017			
AXISBANK	1100	1050	1101			
BAJAJ-AUTO	8500	8000	8384			
BAJAJFINSV	1700	1550	1593			
BAJFINANCE	7000	6500	6683			
BHARTIARTL	1200	1100	1136			
BPCL	700	600	627			
BRITANNIA	5200	4800	4961			
CIPLA	1460	1300	1450			
COALINDIA	500	400	446			
DIVISLAB	3800	3500	3657			
DRREDDY	6400	5800	6348			
EICHERMOT	4000	3800	3946			
GRASIM	2200	2100	2197			
HCLTECH	1700	1600	1683			
HDFCBANK	1500	1400	1424			
HDFCLIFE	600	550	576			
HEROMOTOCO	4700	4400	4509			
HINDALCO	600	500	522			
HINDUNILVR	2500	2400	2393			
ICICIBANK	1030	1000	1061			
ITC	450	400	414			
INDUSINDBK	1600	1600	1492			

NIFTY50 Options OI (CE OI = Resistance) (PE OI = Support)							
Symbol	Highest CE OI	Highest PE OI	СМР				
INFY	1700	1600	1680				
IOC	200	150	180				
JSWSTEEL	850	800	829				
KOTAKBANK	1800	1700	1727				
LT	3500	3300	3364				
LTIM	6000	5500	5491				
M&M	1900	1700	1907				
MARUTI	11000	11000	11635				
NESTLEIND	2600	2500	2563				
NTPC	340	330	339				
ONGC	260	260	275				
POWERGRID	300	270	283				
RELIANCE	3000	2900	2971				
SBILIFE	1600	1400	1510				
SBIN	800	700	768				
SUNPHARMA	1550	1500	1556				
TATACONSUM	1160	1100	1162				
TATAMOTORS	1000	920	932				
TATASTEEL	150	140	146				
TCS	4200	4000	4088				
TECHM	1400	1300	1328				
TITAN	3700	3600	3652				
ULTRACEMCO	10500	9000	9955				
UPL	500	500	494				
WIPRO	550	500	531				





Friday, February 23, 2024

Symbol MWPL Open Interest clay (next day) % OI next day SAIL 289139949 286552000 Ban 99% ABFRL 83625756 82500600 Ban 99% BALRAMCHIN 23040698 22147200 Ban 96% RBLBANK 120524452 111772500 Ban 93% INDUSTOWER 166895623 153312800 Ban 92% NMDC 229794455 208885500 9419232 91% PVRINOX 14162574 12827012 Ban 91% PNB 591377974 533768000 28041075 90% PEL 23952122 21575250 Ban 90% ASHOKLEY 282359403 25233000 Ban 89% GNFC 17249403 14934400 Ban 87% VEDL 269299238 230795800 25038476 86% GMRINFRA 494055219 418668750 Ban 85% ZEEL 184440627 156078000	OI against MWP	L			
SAIL 289139949 286552000 Ban 99% ABFRL 83625756 82500600 Ban 99% BALRAMCHIN 23040698 22147200 Ban 96% RBLBANK 120524452 111772500 Ban 93% INDUSTOWER 166895623 153312800 Ban 92% NMDC 229794455 208885500 9419232 91% PVRINOX 14162574 12827012 Ban 91% PNB 591377974 533768000 28041075 90% PEL 23952122 21575250 Ban 90% ASHOKLEY 282359403 252330000 Ban 89% GNFC 17249403 14934400 Ban 87% VEDL 269299238 230795800 25038476 86% GMRINFRA 494055219 418668750 Ban 85% BIOCON 93713228 79280000 Ban 85% BHEL 256482590 213391500	Symbol	MWPL	Open Interest		% OI
BALRAMCHIN 23040698 22147200 Ban 96% RBLBANK 120524452 111772500 Ban 93% INDUSTOWER 166895623 153312800 Ban 92% NMDC 229794455 208885500 9419232 91% PVRINOX 14162574 12827012 Ban 91% PNB 591377974 533768000 28041075 90% PEL 23952122 21575250 Ban 90% ASHOKLEY 282359403 252330000 Ban 89% GNFC 17249403 14934400 Ban 87% VEDL 269299238 230795800 25038476 86% GMRINFRA 494055219 418668750 Ban 85% ZEEL 184440627 156078000 Ban 85% BHEL 256482590 213391500 30266960 83% NATIONALUM 178967755 148237500 Ban 83% BANDHANBNK 193358339 159687500	SAIL	289139949	286552000		99%
RBLBANK 120524452 111772500 Ban 93% INDUSTOWER 166895623 153312800 Ban 92% NMDC 229794455 208885500 9419232 91% PVRINOX 14162574 12827012 Ban 91% PNB 591377974 533768000 28041075 90% PEL 23952122 21575250 Ban 90% TATACHEM 31601465 28377800 1643591 90% ASHOKLEY 282359403 252330000 Ban 89% GNFC 17249403 14934400 Ban 87% VEDL 269299238 230795800 25038476 86% GMRINFRA 494055219 418668750 Ban 85% ZEEL 184440627 156078000 Ban 85% BHEL 256482590 213391500 30266960 83% NATIONALUM 178967755 148237500 Ban 83% BANDHANBNK 193358339 1596875	ABFRL	83625756	82500600	Ban	99%
INDUSTOWER	BALRAMCHIN	23040698	22147200	Ban	96%
NMDC 229794455 208885500 9419232 91% PVRINOX 14162574 12827012 Ban 91% PNB 591377974 533768000 28041075 90% PEL 23952122 21575250 Ban 90% ASHOKLEY 282359403 252330000 Ban 89% GNFC 17249403 14934400 Ban 87% VEDL 269299238 230795800 25038476 86% GMRINFRA 494055219 418668750 Ban 85% ZEEL 184440627 156078000 Ban 85% BHEL 256482590 213391500 30266960 83% NATIONALUM 178967755 148237500 Ban 83% BANDHANBNK 193358339 159687500 Ban 83% MANAPPURAM 109696743 88686000 15525905 81% INDIACEM 44362911 34837700 7307065 79% GRANULES 28132038 220	RBLBANK	120524452	111772500	Ban	93%
PVRINOX 14162574 12827012 Ban 91% PNB 591377974 533768000 28041075 90% PEL 23952122 21575250 Ban 90% TATACHEM 31601465 28377800 1643591 90% ASHOKLEY 282359403 252330000 Ban 89% GNFC 17249403 14934400 Ban 87% VEDL 269299238 230795800 25038476 86% GMRINFRA 494055219 418668750 Ban 85% ZEEL 184440627 156078000 Ban 85% BIOCON 93713228 79280000 Ban 85% BHEL 256482590 213391500 30266960 83% NATIONALUM 178967755 148237500 Ban 83% BANDHANBNK 193358339 159687500 Ban 83% MANAPPURAM 109696743 8686000 15525905 81% INDIACEM 44362911 34837700	INDUSTOWER	166895623	153312800	Ban	92%
PNB 591377974 533768000 28041075 90% PEL 23952122 21575250 Ban 90% TATACHEM 31601465 28377800 1643591 90% ASHOKLEY 282359403 252330000 Ban 89% GNFC 17249403 14934400 Ban 87% VEDL 269299238 230795800 25038476 86% GMRINFRA 494055219 418668750 Ban 85% ZEEL 184440627 156078000 Ban 85% BIOCON 93713228 79280000 Ban 85% BHEL 256482590 213391500 30266960 83% NATIONALUM 178967755 148237500 Ban 83% BANDHANBNK 193358339 159687500 Ban 83% HINDCOPPER 65482129 53477000 Ban 82% MANAPPURAM 109696743 88686000 15525905 81% INDIACEM 44362911 34837700 7307065 79% GRANULES 28132038 22086000 4639436 79% CANBK 134484114 105453900 22306008 78% AUROPHARMA 56444627 43626000 9996395 77% UPL 101555650 78282100 18195767 77% GLENMARK 30110093 23202900 5401688 77% DELTACORP 35744131 27525000 6431924 77% IDFCFIRSTB 884075623 674272500 165599341 76% SBICARD 59413161 44591200 11851302 75% IDEA 4832931211 3596000000 995284650 74% IRCTC 60165566 44062375 13094912 73%	NMDC	229794455	208885500	9419232	91%
PEL 23952122 21575250 Ban 90% TATACHEM 31601465 28377800 1643591 90% ASHOKLEY 282359403 252330000 Ban 89% GNFC 17249403 14934400 Ban 87% VEDL 269299238 230795800 25038476 86% GMRINFRA 494055219 418668750 Ban 85% ZEEL 184440627 156078000 Ban 85% BIOCON 93713228 79280000 Ban 85% BHEL 256482590 213391500 30266960 83% BANDHANBNK 193358339 159687500 Ban 83% BANDHANBNK 193358339 159687500 Ban 82% MANAPPURAM 109696743 88686000 15525905 81% INDIACEM 44362911 34837700 7307065 79% GANBK 134484114 105453900 22306008 78% AUROPHARMA 56444627 <t< td=""><td>PVRINOX</td><td>14162574</td><td>12827012</td><td>Ban</td><td>91%</td></t<>	PVRINOX	14162574	12827012	Ban	91%
TATACHEM 31601465 28377800 1643591 90% ASHOKLEY 282359403 252330000 Ban 89% GNFC 17249403 14934400 Ban 87% VEDL 269299238 230795800 25038476 86% GMRINFRA 494055219 418668750 Ban 85% ZEEL 184440627 156078000 Ban 85% BIOCON 93713228 79280000 Ban 85% BHEL 256482590 213391500 30266960 83% NATIONALUM 178967755 148237500 Ban 83% BANDHANBNK 193358339 159687500 Ban 83% HINDCOPPER 65482129 53477000 Ban 82% MANAPPURAM 109696743 88686000 15525905 81% INDIACEM 44362911 34837700 7307065 79% GRANULES 28132038 22086000 4639436 79% CANBK 134484114 105453900 22306008 78% AUROPHARMA 56444627 43626000 9996395 77% UPL 101555650 78282100 18195767 77% GLENMARK 30110093 23202900 5401688 77% DELTACORP 35744131 27525000 6431924 77% IDFCFIRSTB 884075623 674272500 165599341 76% SBICARD 59413161 44591200 11851302 75% IDEA 4832931211 3596000000 995284650 74% IRCTC 60165566 44062375 13094912 73%	PNB	591377974	533768000	28041075	90%
ASHOKLEY 282359403 252330000 Ban 89% GNFC 17249403 14934400 Ban 87% VEDL 269299238 230795800 25038476 86% GMRINFRA 494055219 418668750 Ban 85% ZEEL 184440627 156078000 Ban 85% BIOCON 93713228 79280000 Ban 85% BHEL 256482590 213391500 30266960 83% NATIONALUM 178967755 148237500 Ban 83% BANDHANBNK 193358339 159687500 Ban 83% HINDCOPPER 65482129 53477000 Ban 82% MANAPPURAM 109696743 88686000 15525905 81% INDIACEM 44362911 34837700 7307065 79% GRANULES 28132038 22086000 4639436 79% CANBK 134484114 105453900 22306008 78% AUROPHARMA 56444627 43626000 9996395 77% UPL 101555650 78282100 18195767 77% GLENMARK 30110093 23202900 5401688 77% DELTACORP 35744131 27525000 6431924 77% IDFCFIRSTB 884075623 674272500 185599341 76% SBICARD 59413161 44591200 11851302 75% IDEA 4832931211 3596000000 995284650 74% IRCTC 60165566 44062375 13094912 73%	PEL	23952122	21575250	Ban	90%
GNFC 17249403 14934400 Ban 87% VEDL 269299238 230795800 25038476 86% GMRINFRA 494055219 418668750 Ban 85% ZEEL 184440627 156078000 Ban 85% BIOCON 93713228 79280000 Ban 85% BHEL 256482590 213391500 30266960 83% NATIONALUM 178967755 148237500 Ban 83% BANDHANBNK 193358339 159687500 Ban 83% HINDCOPPER 65482129 53477000 Ban 82% MANAPPURAM 109696743 88686000 15525905 81% INDIACEM 44362911 34837700 7307065 79% GRANULES 28132038 22086000 4639436 79% CANBK 134484114 105453900 22306008 78% AUROPHARMA 56444627 43626000 9996395 77% UPL 101555650	TATACHEM	31601465	28377800	1643591	90%
VEDL 269299238 230795800 25038476 86% GMRINFRA 494055219 418668750 Ban 85% ZEEL 184440627 156078000 Ban 85% BIOCON 93713228 79280000 Ban 85% BHEL 256482590 213391500 30266960 83% NATIONALUM 178967755 148237500 Ban 83% BANDHANBNK 193358339 159687500 Ban 83% HINDCOPPER 65482129 53477000 Ban 82% MANAPPURAM 109696743 88686000 15525905 81% INDIACEM 44362911 34837700 7307065 79% GRANULES 28132038 22086000 4639436 79% CANBK 134484114 105453900 22306008 78% AUROPHARMA 56444627 43626000 9996395 77% UPL 101555650 78282100 18195767 77% GLENMARK 30110093 </td <td>ASHOKLEY</td> <td>282359403</td> <td>252330000</td> <td>Ban</td> <td>89%</td>	ASHOKLEY	282359403	252330000	Ban	89%
GMRINFRA 494055219 418668750 Ban 85% ZEEL 184440627 156078000 Ban 85% BIOCON 93713228 79280000 Ban 85% BHEL 256482590 213391500 30266960 83% NATIONALUM 178967755 148237500 Ban 83% BANDHANBNK 193358339 159687500 Ban 83% HINDCOPPER 65482129 53477000 Ban 82% MANAPPURAM 109696743 88686000 15525905 81% INDIACEM 44362911 34837700 7307065 79% GRANULES 28132038 22086000 4639436 79% CANBK 134484114 105453900 22306008 78% AUROPHARMA 56444627 43626000 9996395 77% UPL 101555650 78282100 18195767 77% GLENMARK 30110093 23202900 5401688 77% DELTACORP 35744131	GNFC	17249403	14934400	Ban	87%
ZEEL 184440627 156078000 Ban 85% BIOCON 93713228 79280000 Ban 85% BHEL 256482590 213391500 30266960 83% NATIONALUM 178967755 148237500 Ban 83% BANDHANBNK 193358339 159687500 Ban 83% HINDCOPPER 65482129 53477000 Ban 82% MANAPPURAM 109696743 88686000 15525905 81% INDIACEM 44362911 34837700 7307065 79% GRANULES 28132038 22086000 4639436 79% CANBK 134484114 105453900 22306008 78% AUROPHARMA 56444627 43626000 9996395 77% UPL 101555650 78282100 18195767 77% GLENMARK 30110093 23202900 5401688 77% DELTACORP 35744131 27525000 6431924 77% IDFCFIRSTB 8840	VEDL	269299238	230795800	25038476	86%
BIOCON 93713228 79280000 Ban 85% BHEL 256482590 213391500 30266960 83% NATIONALUM 178967755 148237500 Ban 83% BANDHANBNK 193358339 159687500 Ban 83% HINDCOPPER 65482129 53477000 Ban 82% MANAPPURAM 109696743 88686000 15525905 81% INDIACEM 44362911 34837700 7307065 79% GRANULES 28132038 22086000 4639436 79% CANBK 134484114 105453900 22306008 78% AUROPHARMA 56444627 43626000 9996395 77% UPL 101555650 78282100 18195767 77% GLENMARK 30110093 23202900 5401688 77% DELTACORP 35744131 27525000 6431924 77% IDFCFIRSTB 884075623 674272500 165599341 76% SBICARD	GMRINFRA	494055219	418668750	Ban	85%
BHEL 256482590 213391500 30266960 83% NATIONALUM 178967755 148237500 Ban 83% BANDHANBNK 193358339 159687500 Ban 83% HINDCOPPER 65482129 53477000 Ban 82% MANAPPURAM 109696743 88686000 15525905 81% INDIACEM 44362911 34837700 7307065 79% GRANULES 28132038 22086000 4639436 79% CANBK 134484114 105453900 22306008 78% AUROPHARMA 56444627 43626000 9996395 77% UPL 101555650 78282100 18195767 77% GLENMARK 30110093 23202900 5401688 77% DELTACORP 35744131 27525000 6431924 77% IDFCFIRSTB 884075623 674272500 165599341 76% SBICARD 59413161 44591200 11851302 75% IDEA	ZEEL	184440627	156078000	Ban	85%
NATIONALUM 178967755 148237500 Ban 83% BANDHANBNK 193358339 159687500 Ban 83% HINDCOPPER 65482129 53477000 Ban 82% MANAPPURAM 109696743 88686000 15525905 81% INDIACEM 44362911 34837700 7307065 79% GRANULES 28132038 22086000 4639436 79% CANBK 134484114 105453900 22306008 78% AUROPHARMA 56444627 43626000 9996395 77% UPL 101555650 78282100 18195767 77% GLENMARK 30110093 23202900 5401688 77% DELTACORP 35744131 27525000 6431924 77% IDFCFIRSTB 884075623 674272500 165599341 76% SBICARD 59413161 44591200 11851302 75% IDEA 4832931211 3596000000 995284650 74% IRCTC	BIOCON	93713228	79280000	Ban	85%
BANDHANBNK 193358339 159687500 Ban 83% HINDCOPPER 65482129 53477000 Ban 82% MANAPPURAM 109696743 88686000 15525905 81% INDIACEM 44362911 34837700 7307065 79% GRANULES 28132038 22086000 4639436 79% CANBK 134484114 105453900 22306008 78% AUROPHARMA 56444627 43626000 9996395 77% UPL 101555650 78282100 18195767 77% GLENMARK 30110093 23202900 5401688 77% DELTACORP 35744131 27525000 6431924 77% IDFCFIRSTB 884075623 674272500 165599341 76% SBICARD 59413161 44591200 11851302 75% IDEA 4832931211 3596000000 995284650 74% IRCTC 60165566 44062375 13094912 73%	BHEL	256482590	213391500	30266960	83%
HINDCOPPER 65482129 53477000 Ban 82% MANAPPURAM 109696743 88686000 15525905 81% INDIACEM 44362911 34837700 7307065 79% GRANULES 28132038 22086000 4639436 79% CANBK 134484114 105453900 22306008 78% AUROPHARMA 56444627 43626000 9996395 77% UPL 101555650 78282100 18195767 77% GLENMARK 30110093 23202900 5401688 77% DELTACORP 35744131 27525000 6431924 77% IDFCFIRSTB 884075623 674272500 165599341 76% SBICARD 59413161 44591200 11851302 75% IDEA 4832931211 3596000000 995284650 74% IRCTC 60165566 44062375 13094912 73%	NATIONALUM	178967755	148237500	Ban	83%
MANAPPURAM 109696743 88686000 15525905 81% INDIACEM 44362911 34837700 7307065 79% GRANULES 28132038 22086000 4639436 79% CANBK 134484114 105453900 22306008 78% AUROPHARMA 56444627 43626000 9996395 77% UPL 101555650 78282100 18195767 77% GLENMARK 30110093 23202900 5401688 77% DELTACORP 35744131 27525000 6431924 77% IDFCFIRSTB 884075623 674272500 165599341 76% SBICARD 59413161 44591200 11851302 75% IDEA 4832931211 3596000000 995284650 74% IRCTC 60165566 44062375 13094912 73%	BANDHANBNK	193358339	159687500	Ban	83%
INDIACEM 44362911 34837700 7307065 79% GRANULES 28132038 22086000 4639436 79% CANBK 134484114 105453900 22306008 78% AUROPHARMA 56444627 43626000 9996395 77% UPL 101555650 78282100 18195767 77% GLENMARK 30110093 23202900 5401688 77% DELTACORP 35744131 27525000 6431924 77% IDFCFIRSTB 884075623 674272500 165599341 76% SBICARD 59413161 44591200 11851302 75% IDEA 4832931211 3596000000 995284650 74% IRCTC 60165566 44062375 13094912 73%	HINDCOPPER	65482129	53477000	Ban	82%
GRANULES 28132038 22086000 4639436 79% CANBK 134484114 105453900 22306008 78% AUROPHARMA 56444627 43626000 9996395 77% UPL 101555650 78282100 18195767 77% GLENMARK 30110093 23202900 5401688 77% DELTACORP 35744131 27525000 6431924 77% IDFCFIRSTB 884075623 674272500 165599341 76% SBICARD 59413161 44591200 11851302 75% IDEA 4832931211 3596000000 995284650 74% IRCTC 60165566 44062375 13094912 73%	MANAPPURAM	109696743	88686000	15525905	81%
CANBK 134484114 105453900 22306008 78% AUROPHARMA 56444627 43626000 9996395 77% UPL 101555650 78282100 18195767 77% GLENMARK 30110093 23202900 5401688 77% DELTACORP 35744131 27525000 6431924 77% IDFCFIRSTB 884075623 674272500 165599341 76% SBICARD 59413161 44591200 11851302 75% IDEA 4832931211 3596000000 995284650 74% IRCTC 60165566 44062375 13094912 73%	INDIACEM	44362911	34837700	7307065	79%
AUROPHARMA 56444627 43626000 9996395 77% UPL 101555650 78282100 18195767 77% GLENMARK 30110093 23202900 5401688 77% DELTACORP 35744131 27525000 6431924 77% IDFCFIRSTB 884075623 674272500 165599341 76% SBICARD 59413161 44591200 11851302 75% IDEA 4832931211 3596000000 995284650 74% IRCTC 60165566 44062375 13094912 73%	GRANULES	28132038	22086000	4639436	79%
UPL 101555650 78282100 18195767 77% GLENMARK 30110093 23202900 5401688 77% DELTACORP 35744131 27525000 6431924 77% IDFCFIRSTB 884075623 674272500 165599341 76% SBICARD 59413161 44591200 11851302 75% IDEA 4832931211 3596000000 995284650 74% IRCTC 60165566 44062375 13094912 73%	CANBK	134484114	105453900	22306008	78%
GLENMARK 30110093 23202900 5401688 77% DELTACORP 35744131 27525000 6431924 77% IDFCFIRSTB 884075623 674272500 165599341 76% SBICARD 59413161 44591200 11851302 75% IDEA 4832931211 3596000000 995284650 74% IRCTC 60165566 44062375 13094912 73%	AUROPHARMA	56444627	43626000	9996395	77%
DELTACORP 35744131 27525000 6431924 77% IDFCFIRSTB 884075623 674272500 165599341 76% SBICARD 59413161 44591200 11851302 75% IDEA 4832931211 3596000000 995284650 74% IRCTC 60165566 44062375 13094912 73%	UPL	101555650	78282100	18195767	77%
IDFCFIRSTB 884075623 674272500 165599341 76% SBICARD 59413161 44591200 11851302 75% IDEA 4832931211 3596000000 995284650 74% IRCTC 60165566 44062375 13094912 73%	GLENMARK	30110093	23202900	5401688	77%
SBICARD 59413161 44591200 11851302 75% IDEA 4832931211 3596000000 995284650 74% IRCTC 60165566 44062375 13094912 73%	DELTACORP	35744131	27525000	6431924	77%
IDEA 4832931211 3596000000 995284650 74% IRCTC 60165566 44062375 13094912 73%	IDFCFIRSTB	884075623	674272500	165599341	76%
IRCTC 60165566 44062375 13094912 73%	SBICARD	59413161	44591200	11851302	75%
	IDEA	4832931211	3596000000	995284650	74%
ABCAPITAL 161301726 118103400 35133239 73%	IRCTC	60165566	44062375	13094912	73%
	ABCAPITAL	161301726	118103400	35133239	73%

OI against MWP	L			
Symbol	MWPL	Open Interest	Limit for next day	% OI
IEX	177845485	130188750	38764460	73%
HINDPETRO	127940594	93514500	28029064	73%
TATAPOWER	339616396	246010500	76625076	72%
METROPOLIS	5147389	3500000	1390019	68%
AARTIIND	40929582	27614000	11269102	67%
BANKBARODA	372635498	250303950	103699773	67%
PFC	290447407	193777125	82147911	67%
ESCORTS	6731473	4396425	1998474	65%
CHAMBLFERT	32829989	20867700	10320789	64%
BATAINDIA	12812405	8073000	4098784	63%
JINDALSTEL	75634801	45511250	26341810	60%
MCX	10180563	6076000	3595534	60%
BPCL	202646440	120076200	72437918	59%
LICHSGFIN	60244101	34676000	22555895	58%
AMBUJACEM	146089317	83244600	55540251	57%
SUNTV	19704232	11191500	7527520	57%
ABB	10595418	5987500	4078147	57%
ACC	16266067	9083700	6369063	56%
BSOFT	32550512	17831000	13091986	55%
CUB	148127915	80755000	59966519	55%
CANFINHOME	18644752	10069800	7642714	54%
TATACOMM	23447901	12388500	9887005	53%
DLF	128335464	67150050	54768640	52%
PETRONET	150000017	77838000	64662016	52%
JUBLFOOD	76339915	39251250	33271669	51%
CONCOR	55081874	28154000	24173780	51%
HAL	37934515	19305900	16731889	51%
FEDERALBNK	446239854	227060000	196867861	51%
AUBANK	99695207	50689000	44021446	51%
HEROMOTOCO	26079794	13083300	11692504	50%
RECLTD	249446067	123722000	113251763	50%



Derivative Recommendations:

Stock Name	Call (Buy/Sell)	Entry price	Targets	Stop Loss	Duration	Status
AUROPHARMA FUT	Sell	1042.7	1000	1062	1-2 Days	Open
ICICIBANK FUT	Sell	1050.7	970	1070	1-2 Days	Open





Friday, February 23, 2024

FROM THE EQUITY DERIVATIVE DESK:

NIRAV HARISH CHHEDA

AVP - DERIVATIVES AND TECHNICAL RESEARCH

E-Mail: nirav.chheda@nirmalbang.com Tel no: 6273-8199/8000

SNR.DERIVATIVES AND TECHNICAL RESEARCH ANALYST

E-Mail: amit.bhuptani@nirmalbang.com

Tel no: 6273-8242/8000

AMIT BHUPTANI

DISCLOSURES

Research Reports that are published by Nirmal Bang Securities Private Limited (hereinafter referred to as "NBSPL") are for private circulation only. NBSPL is a registered Research Analyst under SEBI (Research Analyst) Regulations, 2014 having Registration no. INH000001766. NBSPL is also a registered Stock Broker with National Stock Exchange of India Limited, BSE Limited, Metropolitan Stock Exchange of India Limited, Multi Commodity Exchange of India Limited, National Commodity and Derivative Exchange Limited and Indian Commodity Exchange Limited in cash and Equity and Commodities derivatives segments.

NBSPL has other business divisions with independent research teams separated by Chinese walls, and therefore may, at times, have different or contrary views on stocks and markets.

NBSPL or its associates have not been debarred / suspended by SEBI or any other regulatory authority for accessing / dealing in securities Market. NBSPL, its associates or analyst or his relatives do not hold any financial interest (Except Investment) in the subject company. NBSPL or its associates or Analyst do not have any conflict or material conflict of interest at the time of publication of the research report with the subject company. NBSPL or its associates or Analyst or his relatives may or may not hold beneficial ownership of 1% or more in the subject company at the end of the month immediately preceding the date of publication of this research report.

NBSPL or its associates / analyst has not received any compensation / managed or co-managed public offering of securities of the company covered by Analyst during the past twelve months. NBSPL or its associates have not received any compensation or other benefits from the company covered by Analyst or third party in connection with the research report. Analyst has not served as an officer, director or employee of Subject Company. NBSPL / analyst has not been engaged in market making activity of the subject company.

Analyst Certification: The research analysts and authors of these reports, hereby certify that the views expressed in this research report accurately reflects my/our personal views about the subject securities, issuers, products, sectors or industries. It is also certified that no part of the compensation of the analyst(s) was, is, or will be directly or indirectly related to the inclusion of specific recommendations or views in this research. The analyst(s) principally responsible for the preparation of this research report and has taken reasonable care to achieve and maintain independence and objectivity in making any recommendations.

DISCLAIMER

This report is for the personal information of the authorized recipient and does not construe to be any investment, legal or taxation advice to you. NBSPL is not soliciting any action based upon it. Nothing in this research shall be construed as a solicitation to buy or sell any security or product, or to engage in or refrain from engaging in any such transaction. In preparing this research, we did not take into account the investment objectives, financial situation and particular needs of the reader.

This research has been prepared for the general use of the clients of NBSPL and must not be copied, either in whole or in part, or distributed or redistributed to any other person in any form. If you are not the intended recipient you must not use or disclose the information in this research in any way. Though disseminated to all the customers simultaneously, not all customers may receive this report at the same time. NBSPL will not treat recipients as customers by virtue of their receiving this report. This report is not directed or intended for distribution to or use by any person or entity resident in a state, country or any jurisdiction, where such distribution, publication, availability or use would be contrary to law, regulation or which would subject NBSPL & its group companies to registration or licensing requirements within such jurisdictions.

The report is based on the information obtained from sources believed to be reliable, but we do not make any representation or warranty that it is accurate, complete or up-to-date and it should not be relied upon as such. We accept no obligation to correct or update the information or opinions in it. NBSPL or any of its affiliates or employees shall not be in any way responsible for any loss or damage that may arise to any person from any inadvertent error in the information contained in this report. NBSPL or any of its affiliates or employees do not provide, at any time, any express or implied warranty of any kind, regarding any matter pertaining to this report, including without limitation the implied warranties of merchantability, fitness for a particular purpose, and non-infringement. The recipients of this report should rely on their own investigations.

This information is subject to change without any prior notice. NBSPL reserves its absolute discretion and right to make or refrain from making modifications and alterations to this statement from time to time. Nevertheless, NBSPL is committed to providing independent and transparent recommendations to its clients, and would be happy to provide information in response to specific client queries.

Before making an investment decision on the basis of this research, the reader needs to consider, with or without the assistance of an adviser, whether the advice is appropriate in light of their particular investment needs, objectives and financial circumstances. There are risks involved in securities trading. The price of securities can and does fluctuate, and an individual security may even become valueless. International investors are reminded of the additional risks inherent in international investments, such as currency fluctuations and international stock market or economic conditions, which may adversely affect the value of the investment. Opinions expressed are subject to change without any notice. Neither the company nor the director or the employees of NBSPL accept any liability whatsoever for any direct, indirect, consequential or other loss arising from any use of this research and/or further communication in relation to this research. Here it may be noted that neither NBSPL, nor its directors, employees, agents or representatives shall be liable for any damages whether direct or indirect, incidental, special or consequential including lost revenue or lost profit that may arise from or in connection with the use of the information contained in this report.

Copyright of this document vests exclusively with NBSPL. Our reports are also available on our website www.nirmalbang.com